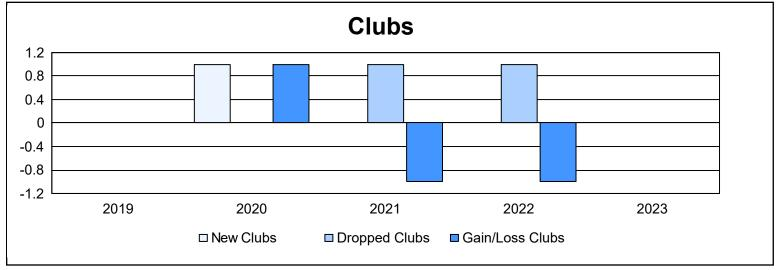
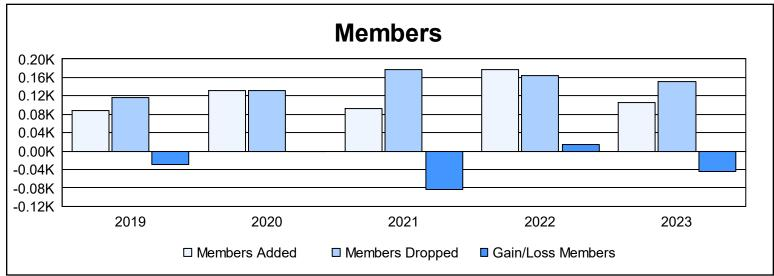
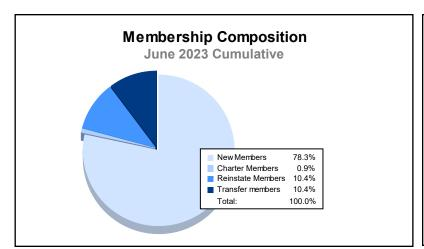
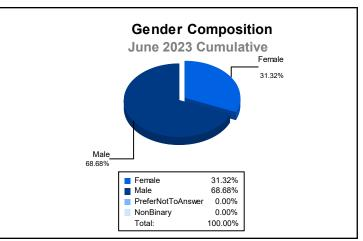
District 11 D1 As of June 2023 Cumulative

Year	New Clubs	Dropped Clubs	Gain/ Loss Clubs	New Members	Charter Members	Reinstate Members	Transfer Members	Total Member Added	Total Members Dropped	Gain/ Loss Members
2018-2019	0	0	0	79	1	2	5	87	117	-30
2019-2020	1	0	1	74	48	6	3	131	132	-1
2020-2021	0	1	-1	84	2	4	3	93	177	-84
2021-2022	0	1	-1	145	1	10	22	178	164	14
2022-2023	0	0	0	83	1	11	11	106	150	-44
Average	0	0	0	93	11	7	9	119	148	-29









MBR0065 Page 2 of 2 5/10/2024 0:27:37PM